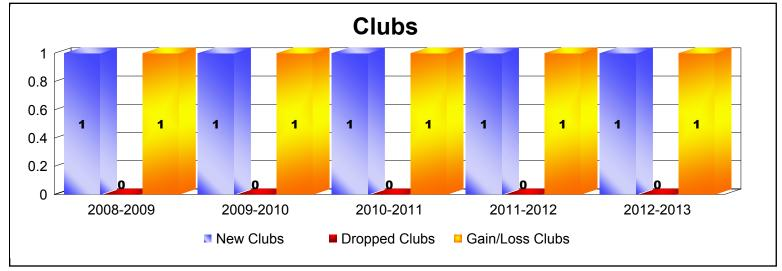
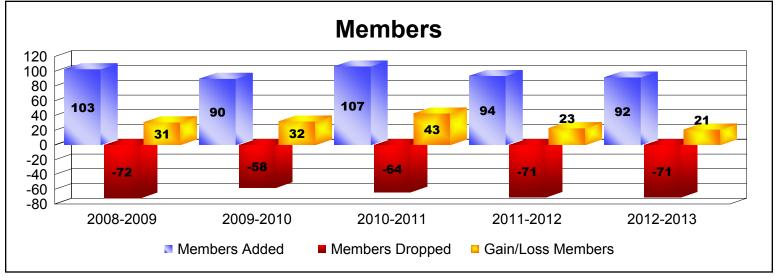
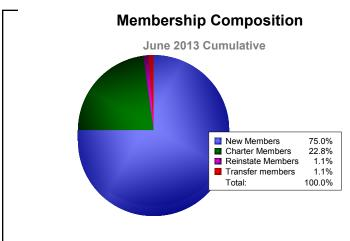
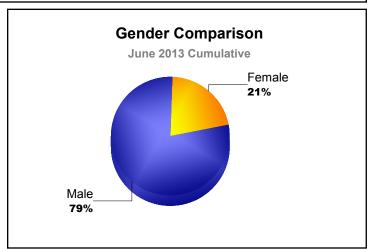
District 111NB As of June 2013 Cumulative

Year	New Clubs	Dropped Clubs	Gain/ Loss Clubs	New Members	Charter Members	Reinstate Members	Transfer Members	Total Member Added	Total Members Dropped	Gain/ Loss Members
2008-2009	1	0	1	72	24	2	5	103	-72	31
2009-2010	1	0	1	60	26	3	1	90	-58	32
2010-2011	1	0	1	66	29	7	5	107	-64	43
2011-2012	1	0	1	67	22	1	4	94	-71	23
2012-2013	1	0	1	69	21	1	1	92	-71	21
Average	1	0	1	67	24	3	3	97	-67	30









MBR0065 Page 1 of 1 9/12/2013 11:17:21AM